
XLW Chain Saw UT-10618 Page 1 of 8



PART NO. 24923 - Rev. 3 Printed in U.S.A. Price 35¢

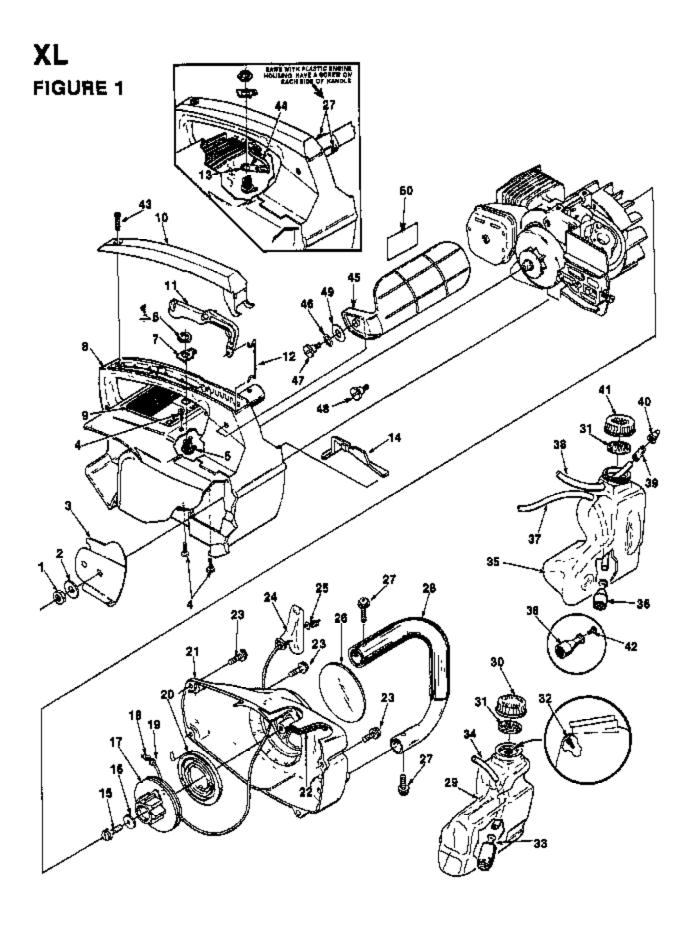
PARTS LIST
HOMELITE®
XI automatic oiling



MAGNESIUM HOUSING PLASTIC HOUSING



XLW Chain Saw UT-10618 Page 2 of 8

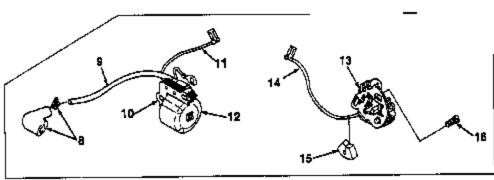


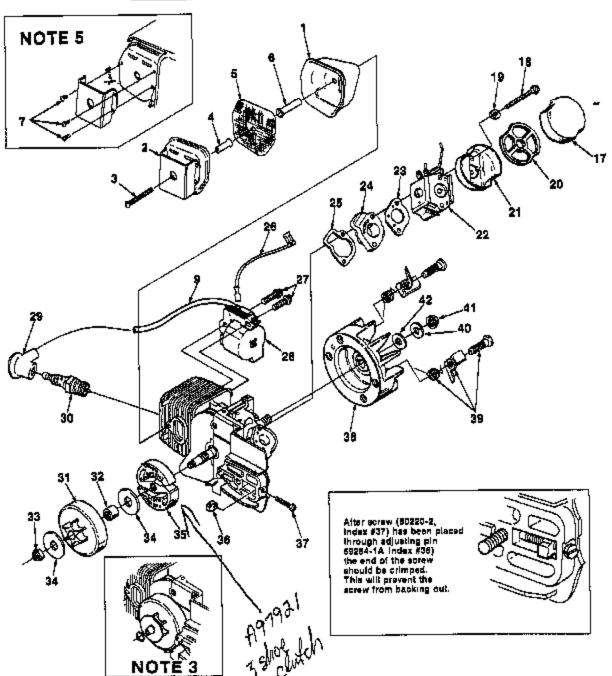
## XL

Fl	GURE 1		3	F						- Man 1903.	- <b>F</b> -	ı
No.	Description	Part No.	<u>×</u>	×	фŊ.	No	ı. Q	escription	Pari No.	×	K	<u>Q1y.</u>
1	NUT- Guide bar 1/4-28	81066-2	×	×	1	36	T	ANK- OII	A-70898-A	×	. *	•
2	WASHER- Fin	88308-A	×	X.	1			Includes:				•
3	PLATE- Guide bar	89380-1	×	x	1	35		FILTER- On				
	SCREW- Pan hd. (10-24 x 1/2)	26520	X	x	4			(pressurized offer only)	A-78888	*	×	1
5	SWITCH- Stop (Note t)	93659		×	1			FILTER- QII				•
	SWITCH- Stop (grounding)	A-63938	Ж		1			(disphragm offer only)	A-68693	×	×	1
	Productes:					37		LINE- Oil (note 4) 6"	70309-24			
6	NUT- Hex	72084-A1	×	×	1	38		LINE- Pressure (note 5)	A-69368-B		×	
7	PLATE- "On-Off"	70634	×	×	1			Includes:				
8	HOUSING- Engine	A-69844-D	×		1	39		CONNECTOR- Of	69669-B	ж	x	1
	HOUSING- Engine	A-85683		x	1	40		VALVE- Check (Quak till)	69461	*		
	lociudas:					41		CAP- Tank (c/l)	42421	^	_	'
ę	PLATE- Starting Instruction	70835	×	×	1			(Black) (See note 2)	A-97359	¥	×	1
10	COVER- Handle	69872-A	×	×	1			Inoludes:		-	-	'
11	TRIGGER- Front .	89674-8	×	×	•			GASKET- Filler dap				
12	ROD- Throttle (Front)	69255-C	×	×	1			(See #31) (Note 3)	-B4494	¥	· x	1
13	STRAP- Ground	98417		×	1	42	P	LUG- (pressurized oller only)	93703×B		×	
14	COVER- Air liter	69263-1	×	×	1	43	S	CREW- Pan hd. (10 x 5/8)	52312	•	x	
15	SCREW- Hex washer hd.							CREW- Pan washer hd.	V24 (2		•	•
	(10-32 x 5/8)	80704	х		1			0-22 x 5/8)	82230	X		1
	SCREW- (10 x .760)					44	-	EAD- Ground switch	A-83717	^	×	i
	(See note 8) & (note 9)	70771		ĸ	1	48		UARD- Hand (Note 7)	A-70798-C		×	i
78	WASHER- Flat	94082	¥	×	t			Includes:		•	-	•
17	PULLEY- Starter	88168-A	×	ж	1	46		WASHER- Curved soring	95694	×	×	1
TĖ	ROPE- Starter #4, 54" long	A-93874-A	×	Ж	1	47		SCREW- Shoulder		-	^	
	Includes:							(10-32 self-tapping)	95713	×		1
1₽	WASMER- Nylon	93852	×	k	1	46		SCREW- Shoulder	4	_		•
20	SPRING- Rewind	69217	×		ſ			(#10 thd. form k ,580)	85714		×	5
	SPRING- Rewind (after lot #0003)	A-85233		×	1	49		WASHER- Flat	86102	ĸ	×	
21	HOUSING- Rewind starter	A-69540	×		1	60		DECAL	88990		X	
	HOUSING- Rewind starter	A-84241		×	1							-
25	Filter-Fuel lank valve	88443	×	×	1							
23		80764	×		4	No.	72	1: 93883 ewitch does not includ	. 70004 44			
	SCREW- (10 x .760)											
	(See note 8 (Seton eeB)	70771		×	4	NO	TE	2: Tanks with internal threads :				
	GRIP- Starter rope	70211	×	×	1			and A-70446 oil cap. It inter		10	rik	
26		B4026	×	×	1			worn, Order new external thre	eded lank.			
28	DECAL- XL	69887	×	×	1	MQ.	ΤŖ	3: Use 58555 gasket for caps will	lh external thre	æd:	١.	
27	SCREW- Pan washer hd.					NO	ſĔ	4: Units with pressurized oil sys	tem uza 70309-	31	tub	Ma
	(10-82 x 5/8)	82239	k		2			for replacements of index #37				
	SCREW- Pan hd. #8 x 1/2 (note 8)	94065		х	4	NO.	TK	8: Units with presentized oil sys		.ne	4 <b>L</b>	1
28		A-70219-A	X		7		-	for replacement of Index #38.	1411) 044 19908-	•••	שנו	E IU
	HANDLE BAR	94508		х	f	No.		• • • • • • • • • • • • • • • • • • • •				
29	TANK- Fuel	A-70899-B	ĸ	X	ſ	100	10	8: Units with plastic housings r	edaties a sous	W II	1 44	e¢ h
	Inciudes:							side of handle (see inset).				
50	CAP- Tank fuel (red) (Note 2)	A-97228	×	×	1	NO.	TΕ	7: Por units with steel hand guard	d require 70728	be	ijev	1110
	Includes:							washer, 70748 spacer, 80572	aorew 10-32 x	6/Q	(1)	Ap.
31	GABKET- Fuel filler cap							hag) or \$2312 acrew for plaufi				
	(Note 3)	84494	×	x	1	WQ.	ΤĘ	6: If agree is stripped out of sta	rter housing, r	epil	100	alt
32	VALVE- Check (Duck bill)	69451	×	×	1			four screws with \$4565.				
33	FILTER- Fuel	96639	×	x	1	NO.	TE	9: If pulley binds on starter hous	na when 7077	1 40	:re×	er dan
34	LINE- Fuel 7 1/4"	70310-29	×	7	1		_	lightened, use 88144 washer a	te e ahim.			

XLW Chain Saw UT-10618 Page 4 of 8

# XL FIGURE 2





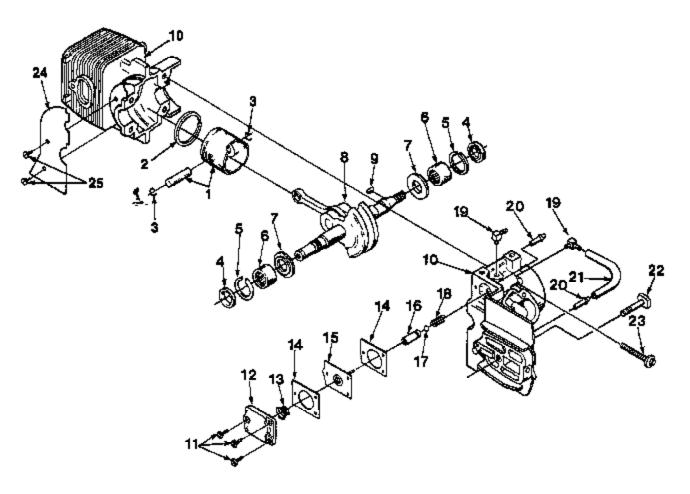
XLW Chain Saw UT-10618 Page 5 of 8

### XL FIGURE 2

NO.	Desoription	Part No.	Qty.	No.	Description	<u>Part No.</u>	Oty.
	MUFFLER- Complete Includes:	A-94051-B	1		SPARK PLUG- Champion DJ-7J SPROCKET & DRUM (Standard)	68516-8	ſ
1	BODY- Muffler	93988	1		(8t 37 & 375 chain)	A-95863-A	1
2	CAP- Muffler (W/shield)	A-95428	1		SPROCKET & DRUM (Early models)		
	SPARK ARRESTOR	A-94138	1		(9t 25 pitoh)	A-69587-A	1
	Includes				Includes		
3	SCREW	82320	1	32	BEARING- Needle	68612	1
4	SPACER (Short)	93988	1	39	NUT- Locking (5/18-24) (Note 3)	61112	í
	SCREEN- Spark arrector	D-93991	1	34	WASHER-Thrust (Clutch)	95299	2
đ	BPACER (Long)	99990	ſ	38	-CLUTCH- "S"	A-70361-A	1
7	BCREW- #4 x_250 (note 5)	82342	3	36 .	. PIN- Adjusting (See insert)	69254-1A	í
₿	TERMINAL- Spark plug	A-33066	1	37	SCREW- Adjusting (Fil hd 8-32 x 1)		
9	LEAD- High tension (Note 1)	69328	1		(See insert)	80220-2	1
10	CORE- Coil (Point ignition)	89324	1	38	ROTOR & STARTER PAWL		
11	LEAU- Stop switch (point ignition)	A-95061	1		(Solid State) (Phelon)	A-98007	1
12	COIL- Ignifier. (Point ignition)	69323	1		ROTOR & STARTER PAWL		
	RETAINER- Coil (Point ignition)				(Point ignition) (Phelon)	A-69297-C	ſ
	(Not shown)	89325	1		Includes		
13	POINT SET- Breaker (Point ignition)	A-89338	1	39	KIT- Starter pawl (Note 4)	A-70286-D	1
	Includes			40	WASHER- Lock	63002	1
14	LEAD+ Electrical	70249	1	41	NUT- Rotor 6/18-24	B1117	1
15	SEAL- Lead (Point ignition)	69247	1	42	WASHER- Fiat	84065	ſ
16		56025	2				
17	FILTER- Air	69141	1				
18	SCREW- Hex hd (10-32 x 2 1/4)	80481	2				
19		83008	2				
20	RETAINER- Air filter	69457	1				
21	CUP- Air filter	59148	1				
22	CARBURETOR- HDC-66 (Walbro)	A-94649-A	1	NOT	E 1: For solid state ignition out wire t	o 6 1/2".	
	CARBURETOR- ZAMA (C29-h5)	A-96481	1	-	E 2: Use A-30058 for service replacer	=	
23	GASKET- Carburstor	55015	1		· -· · · · · · · · · · · · · · · · · ·	-	A B
24	MANIFOLD- Intake	A-69373-B	1	NO	E. 5: Retaining ring, 93972 must never		
25	GASKET- Inteke manifold	69143	1		been removed, 93972 is required invested clutch ands.	TOP OF A PRINCIPLE WE	inout
28	LEAD- Ground (Salid state)	A-84721	1				
27		B224B	5	NOT	E 4: Replacements starter pewi kit,		
28	MODULE- Ignition (Solid State)	84711	1		oversteed birt. Paint, stamp or mai		
	MODULE- ignition (Alternate source) Includes LEAD- High tension	84711-1	1		pin when installing, Oversteed lightly only once, if oversized pin rotor assembly must be replaced	is removed, the e	
	(See Index #9)	69326	ſ	MAT	E. 6: Units with separate shield require		4 511
29	TERMINAL- Spark plug	03020	'	NOT			
29	(Solid State) (Note 2)		ſ		new muttler cape A-95428 Inclus cap.	MAR STORE MOSE	44 10

XLW Chain Saw UT-10618 Page 6 of 8

## XL FIGURE 3



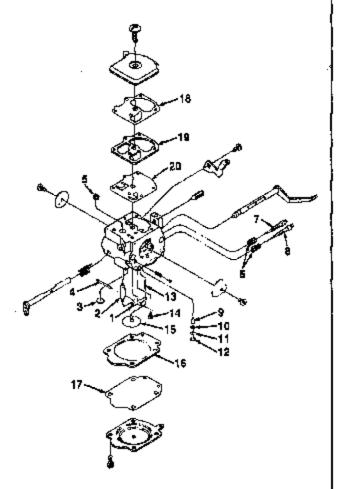
### FIGURE 3

No.	Description	Peri Na.	Qly.	No.	Description	Part No.	Oty.
1	PISTON & PIN	A-69393	1		Includes		
	Includes			11	SCREW- Pan hd (8-32 x 3/8)	80571	8
2	PISTON RING (Note 1)	69812	1	12	COVER- Oil pump	69224-1C	1
3	RING- Piston pin retaining	65251	2	13	SPR(NG- Oil pump	69447	1
4	SEAL	94636	2	14	GASKET- Oil pump	69244-1	2
, ,	SPACER- Seel	58407	2	15	PLUNGER- Oil pump	A-12356-B	(
В	BEARING- Needle	12530	2	18	BODY- Oil pump	89343-1	1
-	BEARING- Needle (Atternate source)	68513	2	17	BALL- Check valve	80061	1
7	WASHER- Thrust	89093-B	2	18	SPRING- Check valve	88570	1
É		A-94992	1	19	FITTING- Oil line	70204	2
ь	CRANKSHAFT (Point ignition)	A-96385	1	20	FITTING-Tube	59833	2
	Includes	A-90000		21	LINE- OIL	70161	1
	NUT— (Not shown)	81112	1	22	BOLT- Guide bar	69185	1
	KEY- Magneto	69250	ŕ	23	SCREW- Sems hex hd (8-32 x 1)	88044	4
	CYLINDER & CRANKCASE	00202	'	24	SHIELD-Sawdust	69094	1
10		A-95071-A		25	SCREW- Tep pan hd	93932	ż
	(Solid State)	M-BOOT I-M	•		GGIIGH INF PROTOF		•
	CYLINDER & CRANKCASE (Point ignition)	A-69421-B	1	NO	TE 1: Use 96935 piston ring for un	ite with piniess (	pleton.

XLW Chain Saw UT-10618 Page 7 of 8

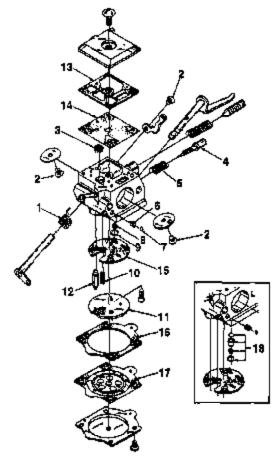
XL
FIGURE 4
ZAMA
CARBURETOR
C2S-H5

A-96481



NO. DESCRIPTION
96484 Repair Kit (1-20)
96485 Gasket/Diaphragm set (16-20)

WALBRO
CARBURETOR
HDC-65
A-94649-A



NO. DESCRIPTION
94056 Repair Kit (Includes 1-17)
94701 Gasket/Diaphragm set
(Includes 13-17)
93910-A Check valve repair kit (18)
64229 Intet Needle (#12)

A	^		ES	c	^	D	IE	C
-	L	L	C 3	3	u	н		

NO.
49596
A-70239-D
3
A-89586-B
70310-99
70309-99
DA-70776-A
93695
17193
94215-A
68848-1

#### **TOOLS**

<u> </u>	
DESCRIPTION	NO.
SILASTIC- (Crankcase sealing)	24823
PLIERS- Tru-Arc	
(Sprocket retaining ring)	17198
PULLER- Magneto rotor	A-24747-A
Includes:	
BOLT- (5/16-16 x 1 3/4) (1)	80268
NUT- Hex 5/18-18 (2)	81196
WRENCH- Spanner (Clutch)	A-93791
Includes:	
PIN- Clutch spanner (2)	23717-A
TOOL- Carburetor check valve	
Installation (Walbro only)	24972
9HIM015 (Air gap)	22486
WRENCH- Combination	D-24814

#### HOMELITE DIVISION OF TEXTRON INC.

P.O. BOX 7047 14401 CAROWINDS BOULEVARD CHARLOTTE, N.C. 28217

