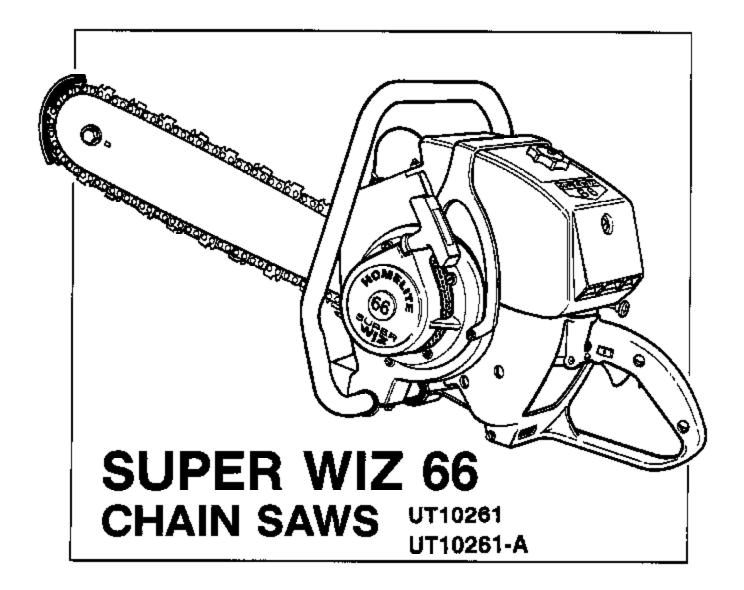
# HOMELITE® ILLUSTRATED PARTS LIST

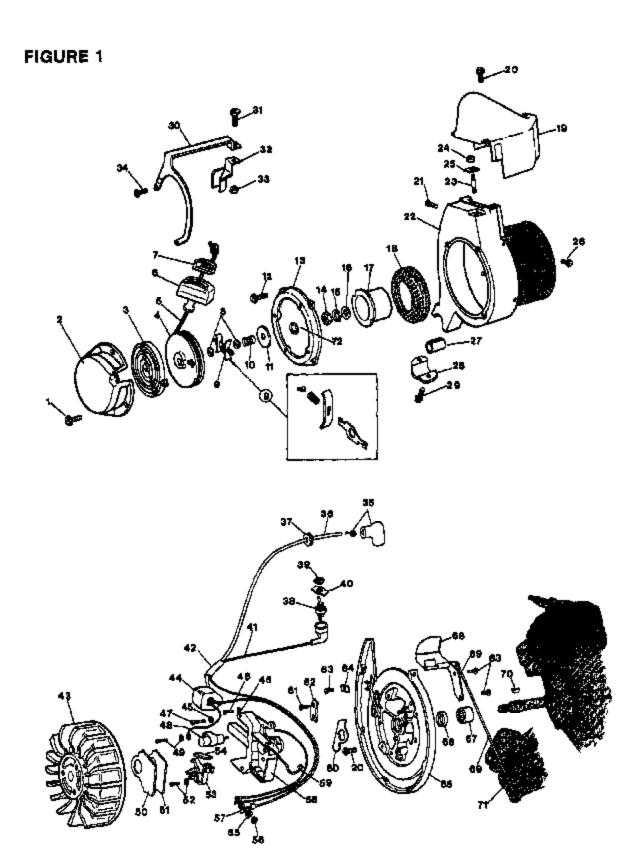
PRINTED IN U.S.A. PRICE 354





Homelite Division of Textran Inc.

SWIZ66 Chain Saw UT-10261 Page 2 of 8



NO.	DESCRIPTION	PART NO.	QTY.	NO.	DESCRIPTION	PART NO.	att.
1	SCREW- Hex. 1/4-20 x 5/8 Mach.	80581	4	37	GROMMET	88048	1
	STARTER- Rewind (Includes #2-11, 17 & 1			38	SWITCH- Toggle	A-57650-A	1
2	COVER- Starter	A-56450-2A			Inoludee:		
3	SPRING- Rewind	58451-1	1	38	NUT- Hex	72084-A	1 1
4	PULLEY- Starter	56452	1	40	PLATE- "On-Off"	70639	1
- 5	ROPE- Starting (68" ig.)	65898	1	41	LEAO- Ground	A-67738	1
Ē	GRIP- Starting w/Insert	A-69962-B	4	42	SLEEVE- (nauleting	<b>5529</b> 0	1
-	Ingludes:			43	ROTOR	676 <b>7</b> 8-A	
7	INSERT- Grip	70018-A	1	44		55986-A	
8	WASHER- Brake	56870	2		WASHER- Lock, #10	B3046	3
ě	SHOE- Friotion	A-57847	1		SCREW- FIL. 10-24 x 1/2	60595	1
10	SPRING- Brake	56465	1		SCREW- FII., 10-24 x 7/8	B0860	2
11	WASHER- Retaining	78496	1	48		55987	1
12	SCREW- Hex, 12-24 x 9/18	80999	2		SCREW GROUP- Condenser	57760	1
13	RING- Starter mtg	5B351-B	1		COVER- Breaker box	55979	1
14	NUT- Jam, 7/16-20	81110	1		GABKET- Cover	55976-2	1
15	WASHER- Lock, 7/18	82019	1		SCREW GROUP- Point	67748	1
18	WASHER- Flet, 7/18	84055	4	53		A-58166	1
17	CUP- Starter	55441-1	1		Includes:		,
18	SCREEN- AIr	70046	1	54		55984	1
19	SHIELD- Cylinder	A-69588-1	1		WASHER- Terminal	56963	1
20	BCREW- Hex, 19-32 x 9/16	80825	₿ 2		NUT- Terminal	55982	1
21	SCREW- Mex, 12-24 x 8/8	80887	2		TAB- Ground lead	57733	
22	HOUSING- Fan	A-57542-7	,		BOX- Breaker w/core	57744	1
23	STUD- Fuel tank	73790	1		CLIP- Cover	55860	1
24	NUT- 1/4-28	81114	1		SEAL- Fell	56292-A	
25	WASHER- Square	5934B	1	61		80568	2
25	SCREW- Hex, 18-24 x 3/8	30869-1	1		GLAMP- Inner	55862	1
	CUSHION- Handle	56281	1		SCREW- Pan, 8-32 x 1/4	80576	2
	CLAMP- Hendle, fen novelng	66282-A	1		CLAMP- Outer	55161	1
29	SCREW- Hex, 12-24 x 1/2	BOB21	2	65	PLATE- Back	A-63179	1
30	KIT- Fuel tenk bracket	A-84801	1		Ingludes:	-4-4/	_
	laolud <del>es</del> :			Bá	SEAL	58134	1
31	SCREW- Hex, 1/2-20 x 13/16	80572	1	67		57538	1
32	BRACKET- Strep	63149-2	1		GOVERNOR	A-58222-9	1
33	NUT- Lock, 1/4-20	81204	f		ROD- Governor	A-63048	1
34	SCREW- Hex, 12-24 x 11/16	80761	2		KEY- Rotor	7507 <b>à</b>	]
	TERMINAL- Spark plug	A-66373-A	1			63047	1
36	LEAD- High tension	65235-A	1	72	RING- Retaining	67906	1

### TOOLS

COMBINATION WRENCH (Spark Plug & Guide Bar Nuts)	A-22808
PULLER (Rotor)	A-22580
BODY- Jackscrew (Main Bearing Assembly)	23136-2
SLEEVE (Crankcase Seal Protecting)	23232
COLLAR (Main Bearing Assembly)	22820-1
JACKSCREW (Main Bearing Removal)	A-23137
PLATE (To Align Crankshalt (nio Crankcase)	22812-1
PLUG (To Assemble Needle Searing To Backplate)	23391-1
PLUG (To Assemble Crankgase Seal To Backplate)	23233
PLUG (To Assemble Sprocket Shaft Bearing To Crankcese)	23228
PLIERS (Piston Snap Ring)	22828
PLIERS (Snap Ring Sprockel Shaft Bearing)	22726
WRENCH (Connecting Rod Screw)	23528
PLUG (To Assemble Connecting Rod Top Needle Bearing)	A-23809
ANVIL (TO Support Geer Case When Installing Sprocket Shaft)	23267
SPANNER (To Hold Starter Cup For Assembly)	23710
WRENCH- Spanner (Clutch Removal)	A-93791

<u>OIL</u>

GEAR OIL- 1 Pt. 55291-C

<u>PAINT</u>

SPRAY CAN- Red 23475 SPRAY CAN- Black 22772

### AVAILABLE:

Complete STARTER ASSEMBLY #A-58540-8A includes index #s 2 thru 11, plus #s 17, 18 and 72.

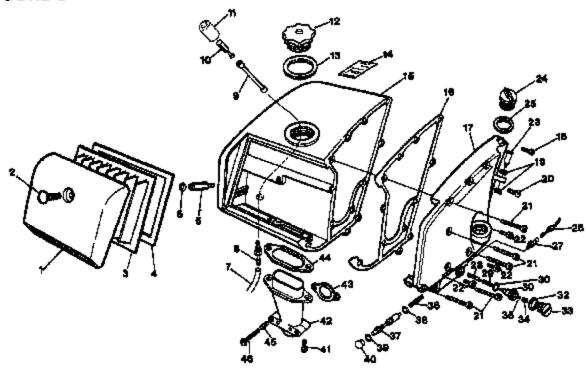
SWIZ66 Chain Saw UT-10261 Page 4 of 8

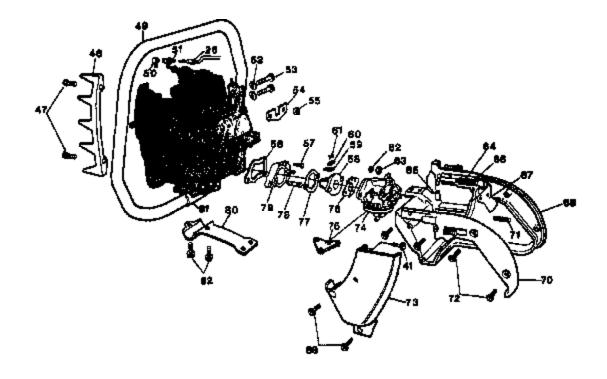
NC	DESCRIPTION	PART NO.	QTY.	NO.		PART NO.	QTY.
1	COVER- Air (mer	A-67896-5	ſ	44	GASKET SPRING- Compression SCREW- Pan, 10-32 k 1-3/16 SCREW- Hax, 1/4-20 x 13/16 BUMPER- Bpiked HANDLE BAR- Flush cut HANDLE BAR- Wrap-around FITTING- Elbow FITTING- Straight WASHER- Lock, 5/16 SCREW- Hox, 5/16-18 x 1 1/2 STRAP- Fuel tunk NUT- 1/4-26 GASKET- Reed valve SCREW- Pan, 10-32 x 3/4 VALVE- Reed (complete) Includes	57859	1
	Includes			46	SPRING- Compression	63031	2
2	Includes SCREW NUT- (Not shown) FILTER- Air GASKET- Slidd STUD- Mounting LINE- Fuel FITTING- Fuel LINE- Fuel FILTER- Fuel Includes FILTER GASKET- GASKET	57994 81183	1	46	8CREW- Pan, 10-32 k 1-3/16	80841	2 5 1
	NUT- (Not shown)	81163	1	47	SCREW- Hex, 1/4-20 x 13/15	80573	5
3	FILTER- AIR	56035	1	48	BUMPER- Bpiked	55103-1	1
4	GASKET- Filler	57993 57991	1	49	HANDLE BAR- Flush cut	A-57673-2	1
- 5	GASKET- Stud	57991	1		HANDLE BAR- Wrap-around	A-57671	1
6	STUD- Mounting	67998	1	60	FITTING- Elbow	31734	1 2 2 1
7	LINE- Fuel	70308-21	1	51	FITTING-Straight	88888	1
8	FITTING- Fuel	67862	1	62	WASHER- Lock, 5/16	83003	2
В	LINE- Fuel	55805	1	58	SCREW- Hex, 5/15-18 x 1 1/2	60067	2
10	FILTER- Fuel	A- <del>5</del> 9261	1	54	STRAP- Fuel tenk	59347	1
	Includes			55	NUT- 1/4-28	81114	3
11	FILTER	69253-1	í	58	GASKET- Reed valve	85116	1
12	CAP- Fuel	A-85741-A	í	57	SCREW- Pag. 10-82 x 3/4	80583	3
	Includes				VALVE- Reed (complete)	A-65958-4	1
13	Includes FILTER CAP- Fuel Includes GASKET	65356	1		Includes		
	VALVE- Check (Not shown)	89451	i	68	SEAT- Reed valve	85932-7	1
14	VALVE- Chack (Not shown) DEGAL- Caution TANK- Fuel Includes	59847	1	59	SEAT- Reed valve REED CLAMP- Reed	55941-1	4
	TANK- Fuel	A-86324-A	i .	80	CLAMP- Basd	55942	4
	Includes			Āī	SCREW- Pan. 4-40 x 3/16	80668	4 8 2
	PIN- Cotter (Not shows)	88301	1	62	WASHER- Lack, 1/4 NUT- 1/4-20 ROD- Throttle Includes	83009	2
16	GARKET- Fuel tesk	67749	i	89	NUT- 1/4-20	R1013	ë
17	COVER- Bush test	57405-9 A	i	84	BOD- Throttle	A-66964	ī
iá	800 E164 Ed 0-90 - 374	2014A	•	• •	Inditides	71 2240 1	'
19	Includes PIN- Cotter (Not shown) GASKET- Fuel tank COVER- Fuel tank SCREW- Fil, 8-32 x 3/4 GROMMET SCREW- Pen, 8-32 x 5/8 SCREW- Fil, 8-32 x 1-7/18 SCREW- Fil, 8-32 x 5/8 SCREW- Fil, 8-32 x 5/8 SCREW- Shoulder CAP- Oil Includes	84473	ż	65	CI ECUE. Through	63024	1
20		99177	i	88	SLEEVE- Throllie SPRING- Throttle rad TRIGGER- Throttle	\$6045-A	i
21	900EW- 60 9-92 4 1-749	46107	ź	4.7	TRIGGER- Throttle	A-85207	÷
22	CCCCUL CI 0.00 v C/6	02166	á	61	(notides	N-DABO?	'
23	SCREW- Shoulder	02 140 84132 A	1		DIAL CAREA	67701	1
24	CAP- Oil	6-82747-P	1	Da.	includes PIN- Spring HANDLE- Throttle w/pin	A-83178	i
44	Includes	W-001 11-0	'	00	Includes	M100110	'
26	CAP-Oil Includes GASKET LINE-Oil VALVE-Chack FILTER-Oil LINE-Oil filter GASKET-Best SEAT-Chack valve GASKET CAP-Chack valve	F0067	1		PAD- Felt (Not shown) SCREW- Hext, 12-24 x 1/2 COVER- Handle	64979	1
	UMBRE!	3000r		68	CAD- Felt (MOT BROWN)	10312	ģ
27	LINE- OIL	A-00181	1		SUMEN - HER, (2*24 X 1/2	4 25006 1	1
28	VALVE- Check	A-0000-A	4	10	COVER- Handle	A-30240-1	'
	FILTER- Od	A-DANCA-W	1		** (C) 446 <b>*</b>		
28	LINE- Oil friter	59000	1		LOCK-Throitle (Not shown)	A-00232	1 1
30	GASKET- Seet	65110	1	71	SPRING SCREW- Pan, 8-32 x 1/2 SMIELD- Carburetor CARBURETOR- (See Note 1)	15810	
31	SEAT- Check valve	59450	Ţ	72	SCREW- Pan, 8-32 x 7/2	80580	4
32	GASKET	65107	1	73	CARBURETOR- (See Note 1)	55104-9	1
33	CAP- Check valve	A-55167	1	74		A-68102	ſ
	SPRING- Valve	59022	1		Includes		
35	BALL- Check	25527	1	76	BRACKET- Spring	83048	1
36	SPRING	59293	1		GASKET	83656-A	1
J/	GASKET CAP- Check valve SPRING- Valva BALL- Check SPRING PLUNGER- Oil Includes	A-57834-10	1		BRACKET- Spring GABKET GASKET STUD	55948	1
	includes			78	STUD	55245	2
36	"O" RING	74388	1	79	SPACER- Reed valve	65945 55933-1 66649-A	1
3B	"O" RING	59074	1	80	BRACE	68649-A	•
	BUTTON	57289-1	1	Ħ٤	CUSHION- Handle	55146	1
	SCREW- Hex, 12-24 x 6/8	80578	4	82	SCREW- Hex, 1/4-20 x 5/8	605B1	4
	ELBOW- All	57818-5	1		SPACER- Reed valve BRACE CUSHION- Handle SCREW- Hex, 1/4-20 x 5/8 STRAP- reinforcing (Not shown)	58035	1
48	GASKET	72871-2	í				
-			-				

NOTE 1- Service replacement CARBURETOR #A-56102 (HL-117C) supplied with #56176. Throttle friction spring installed, and #75756 (frictle opening spring packaged with assembly. On WIZ "66" models use carburetor as supplied, discard #75756 spring.

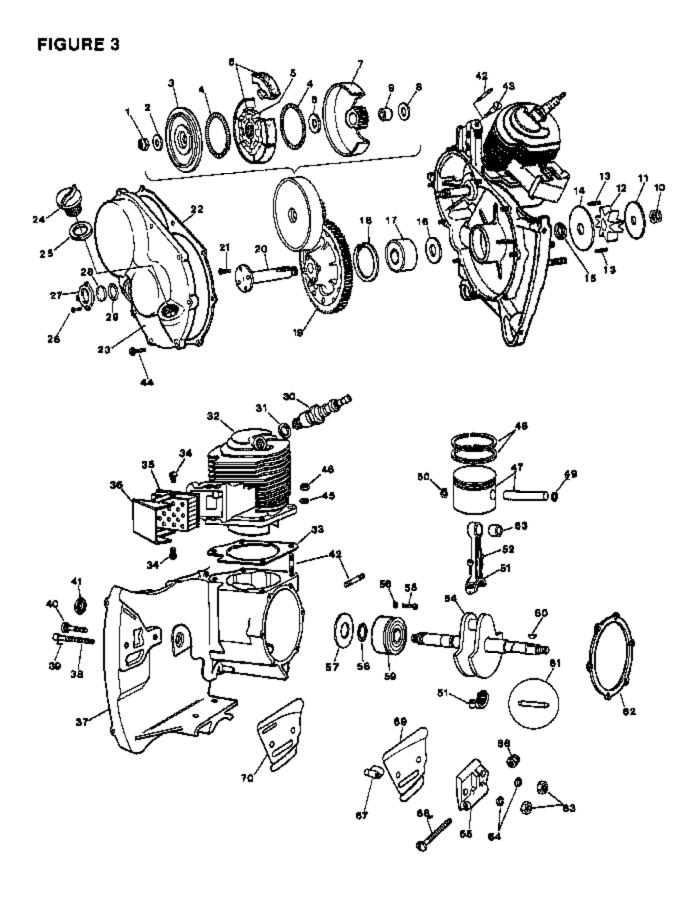
SWIZ66 Chain Saw UT-10261 Page 5 of 8

# FIGURE 2





SWIZ66 Chain Saw UT-10261 Page 6 of 8



SWIZ66 Chain Saw UT-10261

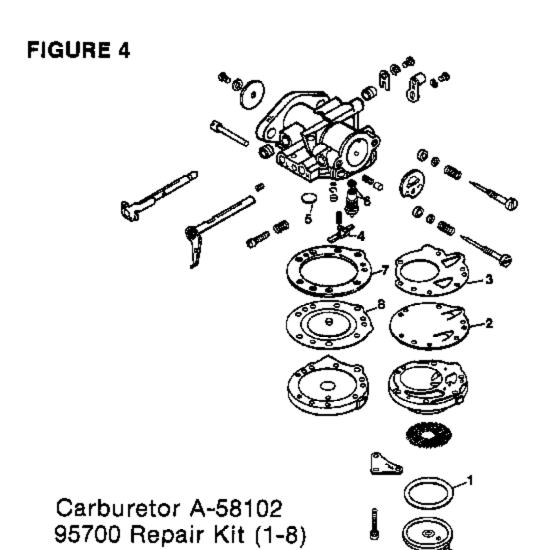
3	NUT- 3/8-24 WASHER- Clutch COVER- Clutch	61182					
3	WASHER- Clutch		1	80	SPARK PLUG	40190-5	1
3	AAVED ACULA	68036	1		Includes		
	CAUVER- CHITCH	55126-A	1	31	GASKET	25038	1
	COVER- Clutch Heavy duty, (See Note 1) SPRING- Clutch	*68023-A	i	32	CYLINDER	A-89717-A	1
4	SPRING- Clutch	55123.43		VE	includes	,,,,,,,,,,,,,,,,,,,,,,,,,,,,,,,,,,,,,,,	
	SPIDEA- Clutch	55123-C 68548-3A	ī	33	GASKET- Cylinder	58864	1
٠	Heavy duty. (See Note 1)	*58547-2A	1		SCREW- Hex, 10-24 x 3/8	80869-1	ģ
Ð	SHOE- Clutch	A-55692-A	ė	35	MUFFLER	A-86088-A	î
υ			_			38368	ì
7	Heavy duty, (See Note 1)	*A-58028	8	36	CAP- Muffler, (See Note 3)	A-84902-A	ť
	GEAR- Drive w/drum		_	37	CRANKCASE	A-64602-A	ı
	3 57 1 ratio, 21 (seth	A-64266-A	í		Includes	-1/-5	
	Includes				GROMMET- (Not shown) BOLT- Guide bar PIN- Boll	64473	2
8	WASHER- Thrust	64282	2	38	BOLT- Guide bar	57625	1
	2 84 1 retio, 25 teeth	*A-68616	ſ	39	PIN- Boll	41738	1
	2 1 ratio, 32 teeth	*A-56158	1	40	BOLT- Guide bar	58020-A	1
	Heavy duty, (See Note 1)			41	SEAL	56134	1
	9 57 1 ratio, 21 teeth	*A-64287-A	1	42	STUD	55871	8
	Includes			43	SCREW- Shoulder	84133-A	1
ė	WASHER- Thrust	*64282	2	44	9CREW- Hoy 12-24 v 3/4	80667	9
-	2 84 1 ratio, 25 teeth	A-58259	ī	45	WASHER- Lock, 1/4 NUT- 1/4-28 PISTON & PIN	83009	ă
	2 1 ratio, 32 leeth	*A-58450	i	48	NIT- 1/4.98	61065-2	4
<b>B</b> 1	BEARING- Drive gear	56133	j	45	DISTON & DIN	A-66279-B	•
	NUT- Look, 1/2-20	81101	í	٠,	Includes	W-00510-0	'
10 1	WASHER- Sprocket (Outer)	66D77	i	40		65000	•
	うちりのかいたて パウェン・レース・クレ		1	48	PISTON RING	55038 64742	2
18 3	SPROCKET- (Sas Note 2) 4049, 8 tooth (std ) 1/2" pitch, 8 tooth 7/16" pitch, 7 tooth KEY- Sprockel	*****		49	PISTON RING RING- Retaining RING- Retaining ROD- Connecting Includes		
	409P, 8 tooth (Sto.)	70863	1	50	RING- Hetainmy	\$60 <b>9</b> 5	1
	1/2" piton, 8 tooth	55 <b>59</b> 3-3	1	51	RDD- Connecting	A-59483-1A	1
7	7/16" pilch, 7 tooth	83263	1		Includes		
13 (	KEY- Sprocket	55075-1A	2	52	SCREW- 8-32 x 9/18	<b>69819</b>	2
14 1	WASHER- Sprocket (Inner)	58074	1	63	BEARING- Needle	69638	ſ
16 8	SPACER- Sprooket	56071	1	54	CRANKSHAFT	58895	1
16 5	SEAL- Formica	58072	1	65	SCREW- Bearing retaining	19238-A	2
17 6	BEARING- Ball	56219-8	1	56	WASHER- Lock, (thin)	83081	2
18 F	NASHER- Sprocket (Inner) SPACER- Sprocket SEAL- Formiga SEARING- Bell RING- Relaining SEAR- Driven	28922	1	57	SCREW- Bearing retaining WASHER- Look, (thin) GASKET- Sealing RING- Retaining BEARING- Main KEY- Rotor	B6048-A	1
19 (	3EAR- Drivers			58	RING- Retaining	58108	i
	87 1 sales 75 teeth (Bld )	A-66824-A	1	50	READING, Main	56097-8	Ť
,	84 1 ratro, 71 teeth (Opt )	A-56616-A	•	60	KEV- Dates	76079	i
on s	SHAFT- Sprocket	58070-A	i	21	DOLLEGE, Negatio (Sot of STL	6-60E60	í
	3CREW- Fiet, 12-28 x 3/8	82289	4	± 1	DARKET Deek elese	V-09000	i
An .		65063-B	ï	92	ROLLERS- Needle (Set of 27) GASKET- Back plate NUT- 3/8-16 WASHER- Lock, 2/8 PLATE- Adjusting	81089-2	ģ
28 (	SASKET- Drivecase cover COVER- Drivecase Includes			83	NU1-3/8-16	81088-5	
28 (	OVER- Driverase	A-65226-Q4	•	64	WASHEH- LOCK, Z/B	83018	2
					PLATE- Adjusting	A-55091	1
24	CAP- Filler	A-63717-C	1		Include		
	Includes			66	PLATE (Complete)	86661-2	1
25	GASKET	<b>586</b> 07	1	88	PLATE (Complete) NUT- 5/18-18 hex PIN- Adjusting	85661-2 81235	1
	YALYE- Check (Not shown)	63718	1	67	PIN- Adjusting	65652-1	ſ
26	SCREW- 5-32 x 3/8	80548	3	68	SCREW- Rd 5/18-18 x 2-1/2	62219	1
27	RING	55098	1	89	PLATE- Guide bar (Outer)	56957-B	1
28	WINDOW	55099	1		PLATE- Guide bar (Inner)	56956-A	1
28	"O" RING	55100	Í			· <b>-</b>	-

NOTE 1-	Measure width of clutch shoe to determine type of clutch assembly in unit, 5/8" shoe requires standard type making parts, 3/4" shoe requires heavy duty replacement parts
NOTE 2-	Check number of teeth before ordering replacement
NOTE 9-	NOISE SUPPRESSOR ASSEMBLY #A-56558 available from your HOMELITE Dealer, use in place of #56396 Cap

## **ACCESSORIES**

DESCRIPTION	PART NO.	QTY.
HANDLE HELPER	A-67757	1
NUT	87760	1
PLUG	67759	2
KNOB	A-67763	1
SPARK ARRESTOR KIT	A-93901-A	1
CAP- Noise suppressor Includes	A-5855B	1
CAP	58398	1

SWIZ66 Chain Saw UT-10261 Page 8 of 8



HOMELITE TEXTRON

Homelite Division of Textron Inc.